



Door Closer with FRX® Technology TS 79



dormakaba

# The inexpensive compact quality solution for standard doors assured

With the TS 79 FRX®, dormakaba has developed a door closer that rounds off its ClassicLine series perfectly. The ease and speed with which it can be fixed, the fact that its spring strength can be so easily adapted to the door size – by simply turning round the closer arms power shoe and changes in template position allows an easy selection of the closing force to suit various door sizes. Its competitive price should make it the ideal choice for your application.

Certified to ISO 9001.

### **Benefits**

### For the trade

- Increased stocking flexibility thanks to the standard ClassicLine series arm.
- Complements the ClassicLine series as a competitive model for standard doors.

# For the installer/fabricator

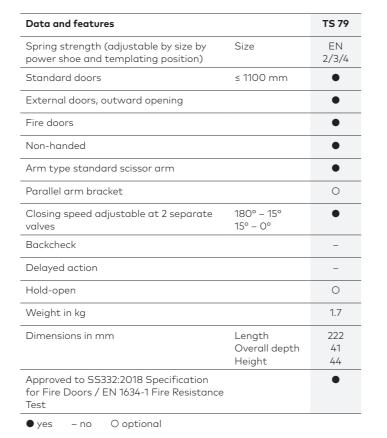
- · Non-handed design.
- Easy and quick to fix.

### For the architect/specifier

- · Competitive and reliable.
- Compact construction combined with classic design.
- Able to withstand up to 4 hour testing. Suitable for fire doors.

# For the user

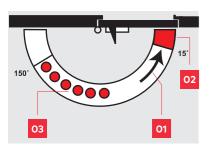
- Constant closing action virtually unaffected by temperature fluctuations.
- Optimum closing speed adjustment with two regulating valves
- Reliable closing with adjustable latching action.





The TS 79 FRX® complies with product testing standards and certification requirements with upto 240 mins fire rating, in accordance with SS332:2018 Specification for Fire Doors.

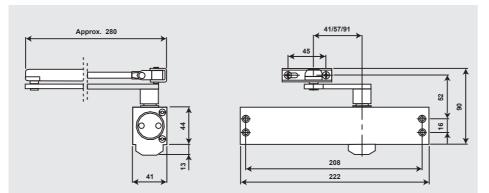
Our innovative FRX® technology meets stricter updated safety standards, giving you the greater peace of

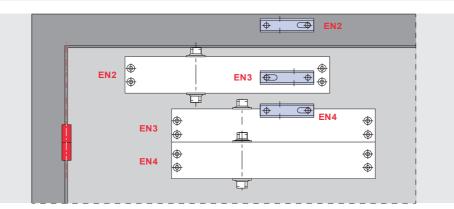


- **01** Closing speed adjustable in the range 180° 15°.
- **02** Closing speed adjustable in the range 15° 0°.
- O3 Hold-open range for model with hold-open arm model (optional extra).

Door width	Size setting		
≤ 850 mm	EN 2		
≤ 950 mm	EN 3		
≤ 1100 mm	EN 4		

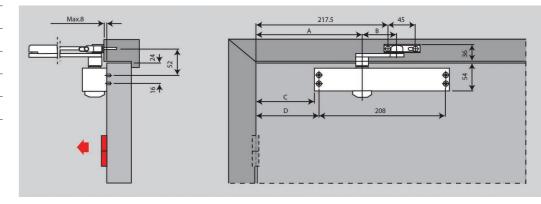
The TS 79's size setting is selected for the door width by moving the closer body and/or turning the arm power shoe





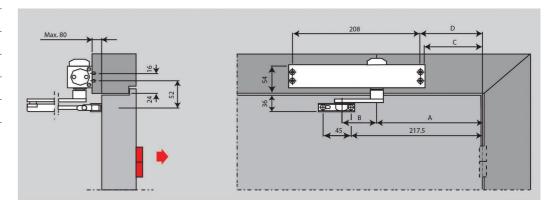
# Door leaf fixing, pull-side

	EN 2	EN 3	EN 4
Α	141	191	191
В	91	57	41
С	62	112	112
D	70	120	120



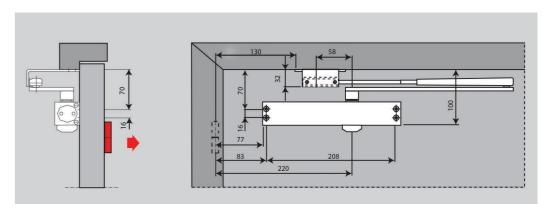
# Transom fix (overhead frame installation), push side

	EN 2	EN 3	EN 4
А	141	191	191
В	91	57	41
С	62	112	112
D	70	120	120



# Parallel arm fixing, push side

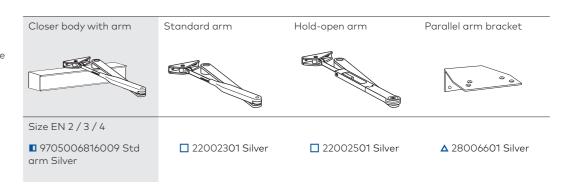
With this fixing method, the closing force is approx. 20NM (for doors up to 950mm).



# Standard equipment

### Order No.

- = Closer body and arm
- $\square$  = Arm assembly separate
- **△** = Accessory



**Contact Us** Info.ASEAN@dormakaba.com www.dormakaba.com.sg





















dormakaba Singapore Pte Ltd 12 Tukang Innovation Drive #04-01 Singapore 618303 T +65 6268 7633

dormakaba Malaysia Sdn Bhd No. 3, Jalan TP 6 Taman Perindustrian UEP 47600 Subang Jaya Selangor Darul Ehsan T +603 8081 8009

dormakaba Philippines Inc. Unit 102 RCI Building, 105 Rada St., Legaspi Village, Makati City, Philippines T +632 8893 4077/78

# dormakaba (Thailand) Limited

762/2 Room no. A258, Rama 3 Road Bangpongpang, Yannawa Bangkok 10120, Thailand **T** +66 2059 2612

# PT. dormakaba Access Indonesia

Ruko Jalan Ciputat Raya No. 335,
Desa/Kelurahan Kebayoran Lama Utara,
Kec. Kebayoran Lama, Kota Adm. Jakarta
Selatan, Provinsi DKI Jakarta,
Indonesia, 12240
T +62 21 2930 3762

dormakaba Vietnam Rep Office Centec Business Center, Unit 002, Floor 4, 72-74 Nguyen Thi Minh Khai Street, Ward 6, District 3, Ho Chih Minh City, Vietnam T +84 8 62 99 82 72